Create, Collaborate and Connect

Digital Skilling with Google Workspace for Education



Google for Education






Sangeeta Gulati

National ICT Award, 2016

Head, Department of Mathematics

Sanskriti School

New Delhi, India







Create, Collaborate and Connect

Getting Started with Google Workspace for Education.



The need of the hour is...

Establishing 21st Century Learners

- Using technology to enable critical thinking a.
- b. Student to student collaborative learning
- Connect their learning to world and develop C. creativity
- d. Personalized learning for each students with adaptive assessments and engaging content
- **Digital skilling of teachers** to become knowledge workers and deliver blended learning
- **Ensuring continuity of education** amidst crisis (Covid, Climate related shutdowns)





Google Workspace for Education Fundamentals



Boost Collaboration

Make it easy and seamless for everyone in your school community to collaborate, communicate, and participate in real time.



Amplify Productivity

Educators can save time by creating, organizing, sharing, and grading coursework all in one place. With a single sign-on, everyone can access all of their files on any device.



Schoolnet India Limited

Digital Learning on Secure Platform

Rely on best-in-class, multi layered security, with built-in and automated features that simplify security management.

Google Workspace for Education Fundamentals

A *free* solution for all of your educational needs

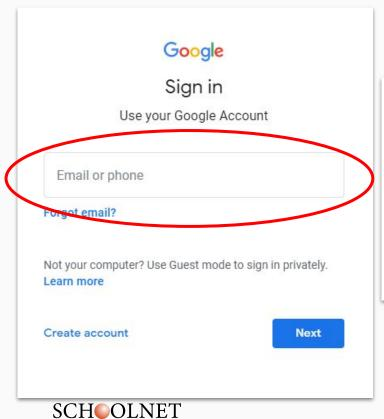
- Collaborate anywhere
- Manage your classroom with ease
- Communicate your way

More than 170 million students and educators are using Google Workspace for Education.

Google Drive	Google Sheets
Google Docs	Google Classroom
Google Slides	Google Meet
Google Forms	



First Step: Login with GMail ID (use your domain ID)



Schoolnet India Limited



Google for Education

How to download these Google tools in your mobiles?



Go to Play Store or iOS App Store and you can download these free tools-


- Chrome
- Gmail
- Google Meet
- Google Drive
- Google Docs
- Google Slides
- **Google Sheets**
- Google Classroom



Browser for Mobile Phone

Download Chrome Browser in your mobile phone from Play Store or iOS App Store.









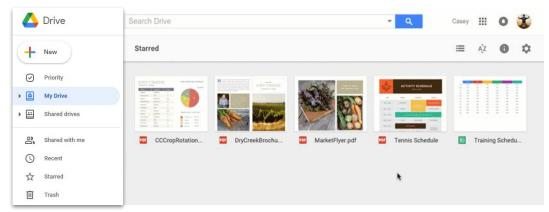


Store Documents

DRIVE is used to keep all the documents in one place.

Rely on ample storage with 100 TB of pooled cloud storage shared by your organization.

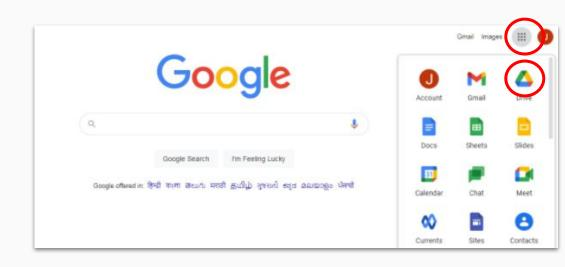
You own the documents you create in your Drive and you can share(view,comment, edit rights) with others.



To get to Drive, follow one of these two steps-

Go to app launcher and select the drive icon

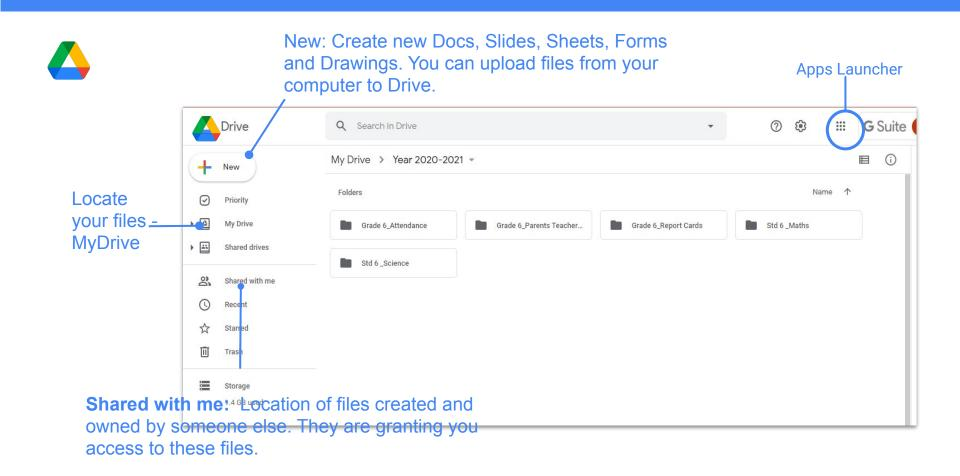




Type <u>drive.google.com</u> in


address bar



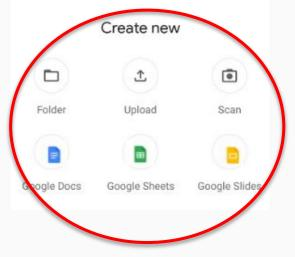


Google Drive in Mobile Phone

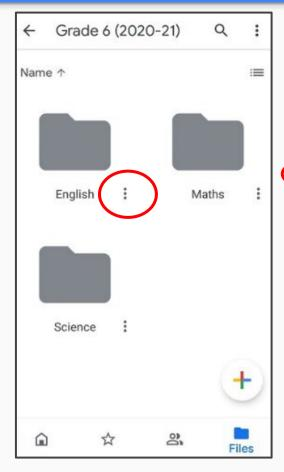


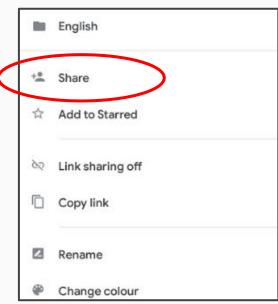


Create your folders in Drive and you can upload all the files also from your phone



Google Drive in Mobile Phone





To share you folder, click on these three dots and select share and share your files

Types of documents that are created with Drive





Google Docs



Google Slides



■ Google Sheets



Google Forms





Deep Dive into Google Drive



Google Drive Best Practices





Colour Code the Folders



Create Sub Folders and Files within the folder



Use Priority and custom Workspaces to better organize your Google Drive as your work.



"Shared with me" has collection of files shared with you. You may leave them as they are.



Thank you!

